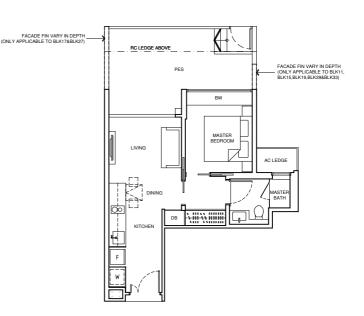
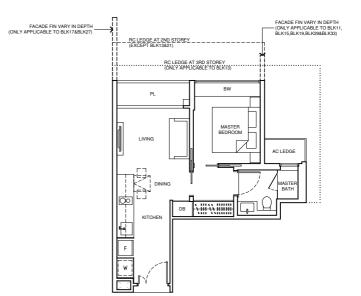
TYPE A1 (P) 58 sq m / 624 sq ft BLK11 - #01-04* BLK15 - #01-14* BLK17 - #01-24* BLK19 - #01-26* BLK23 - #01-40 BLK27 - #01-54* BLK29 - #01-58 BLK33 - #01-67*



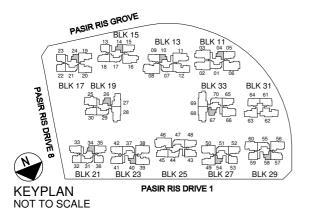
43 sq m / 463 sq ft BLK11 - #02-04* to #15-04* BLK13 - #03.10 to #14.10

TYPE A1

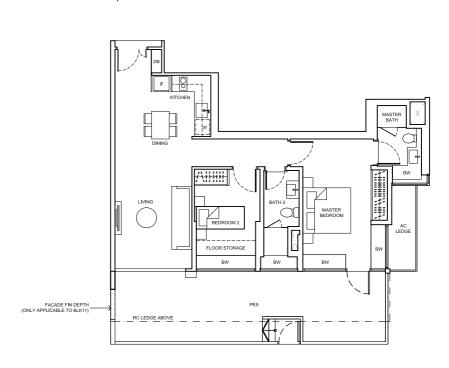
BLK13 - #03-10 to #14-10 BLK15 - #02-14* to #13-14* BLK17 - #02-24* to #12-24* BLK19 - #02-26* to #13-26* BLK21 - #03-34* to #13-34* BLK23 - #02-40 to #14-40 BLK27 - #02-54* to #16-54* BLK29 - #02-58 to #16-58 BLK33 - #02-67* to #15-67*



*mirror image unit



TYPE B1 (P) 111 sq m / 1,195 sq ft BLK11 - #01-01 BLK15 - #01-17 BLK17 - #01-21 BLK19 - #01-29 BLK23 - #01-37* BLK27 - #01-51 BLK 29 - #01-55* BLK33 - #01-70



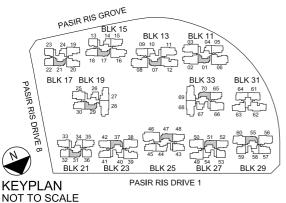
TYPE B1 (P)-1 111 sq m / 1,195 sq ft

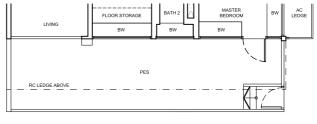
BLK25 - #01-47

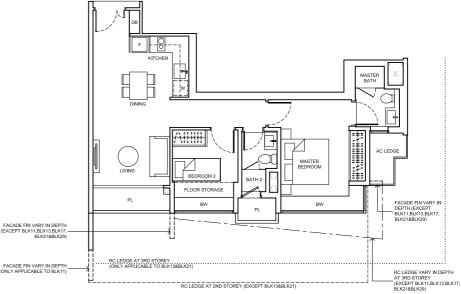
TYPE B1

70 sq m / 753 sq ft BLK11 - #02-01 to #14-01 BLK13 - #03-07* to #13-07* BLK15 - #02-17 to #12-17 BLK17 - #02-21 to #12-21 BLK19 - #02-29 to #13-29 BLK21 - #03-31 to #13-31 BLK23 - #02-37* to #13-37* BLK25 - #02-47 to #13-47 BLK27 - #02-51 to #15-51 BLK 29 - #02-55* to #16-55* BLK33 #02-70 to #14-70

*mirror image unit



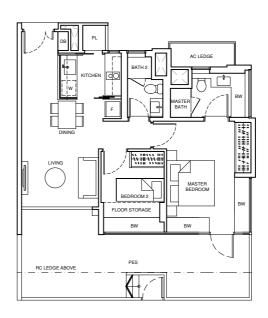




NOTE - DEPTH OF PLANTER AND FLOOR STORAGE IS APPROX. 350mm FOR ALL TYPE B1 @ 2ND STOREY.

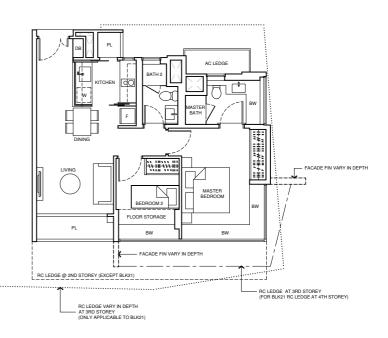
- CEILING HEIGHT OF TYPE B1(P) & TYPE B1(P)-1 LIVING IS APPROX. 2600mm, AND BEDROOM 2 IS APPROX. PART 2600mm / 2900mm.

TYPE B2 (P) 93 sq m / 1,001 sq ft BLK15 - #01-13 BLK17 - #01-22* #01-23 BLK27 - #01-53 BLK29 - #01-59*

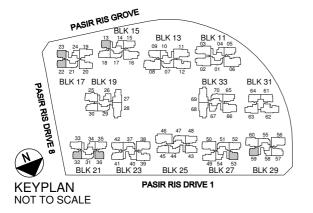


TYPE B2

69 sq m / 743 sq ft BLK15 - #02-13 to #13-13 BLK17 - #02-22* to #12-22* #02-23 to #12-23 BLK21 - #03-32* to #13-32* #03-36 to #13-36 BLK27 - #02-53 to #16-53 BLK29 - #02-59* to #16-59*

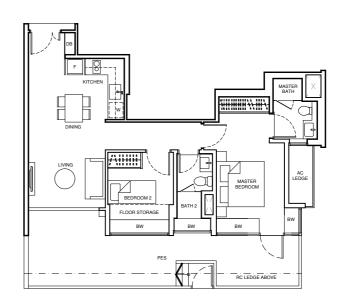


*mirror image unit

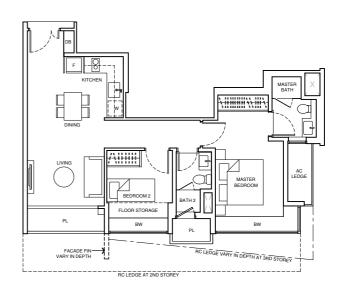


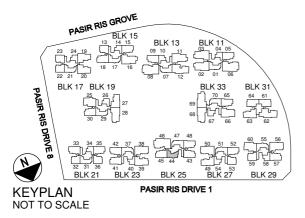
NOTE: - DEPTH OF PLANTER AND FLOOR STORAGE IS APPROX. 350mm FOR TYPE B2 @ BLK17 - #02-22.

TYPE B3 (P) 91 sq m / 980 sq ft BLK 25 - #01-44

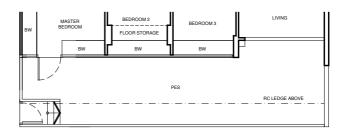


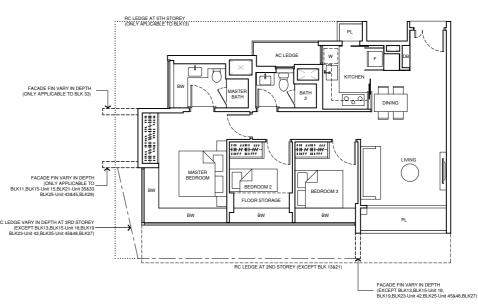
TYPE B3 69 sq m / 743 sq ft BLK25 - #02-44 to #14-44





FACADE FIN VARY IN DEPTH (ONLY APPLICABLE TO BLK 33 H##### MASTER FACADE FIN VARY IN DEPTH PLICABLE TO BLK 25-Unit 45) BED FLOOR STOR BW RV BW RC LEDGE ABOVE





BLK25 - #02-48 BLK27 - #02-52 BLK33 - #02-65

TYPE C1 (P) 116 sq m / 1,249 sq ft BLK11 - #01-05 BLK15 - #01-15 #01-18 BLK 23 - #01-41 #01-42* BLK 25 - #01-43* #01-45 BLK 27 - #01-52 BLK 29 - #01-57*

BLK33 - #01-65

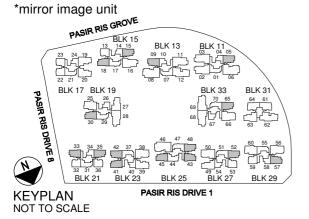
TYPE C1 (P)-1

116 sq m / 1,249 sq ft

BLK25 - #01-48

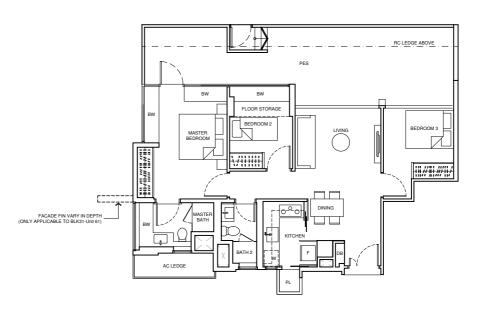
TYPE C1

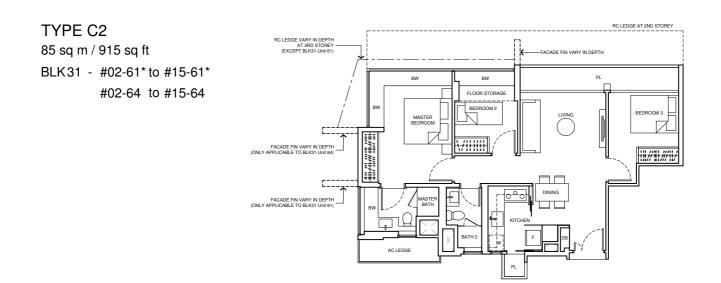
84 sq m / 904 sq ft BLK11 - #02-05 to #15-05 BLK13 - #05-09* to #14-09* BLK15 - #02-15 to #13-15 #02-18 to #12-18 BLK19 - #02-30 to #13-30 BLK 21 - #03-33* to #13-33* #03-35 to #13-35 BLK23 - #02-41 to #14-41 #02-42* to #13-42* BLK 25 - #02-43* to #14-43* #02-45 to #14-45 #02-48 to #13-48 BLK 27 - #02-52 to #15-52 BLK 29 - #02-57* to #16-57* BLK33 - #02-65 to #14-65



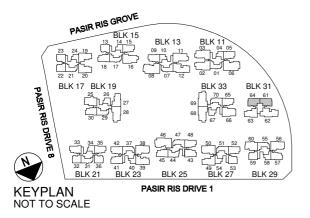
NOTE: - DEPTH OF PLANTER AND FLOOR STORAGE IS APPROX. 350mm FOR TYPE C1 @ BLK15 - #02-18 BI K19 - #02-30 BLK23 - #02-42

TYPE C2 (P) 113 sq m / 1,216 sq ft BLK31 - #01-61* #01-64

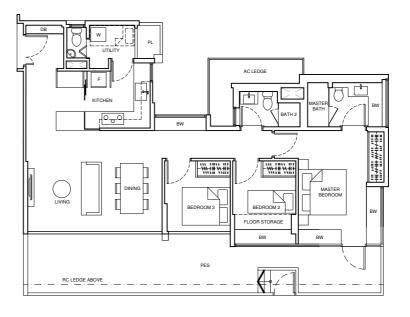


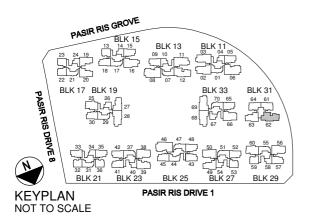


*mirror image unit



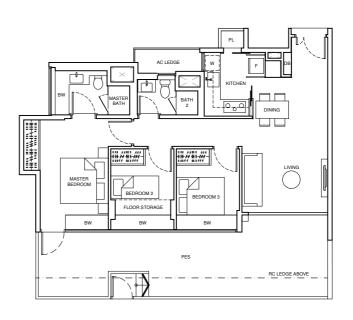
TYPE C3S (P)⁺ 133 sq m / 1,432 sq ft BLK31 - #01-62

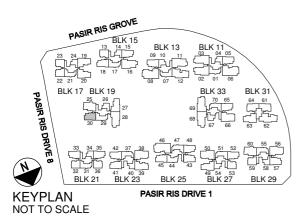


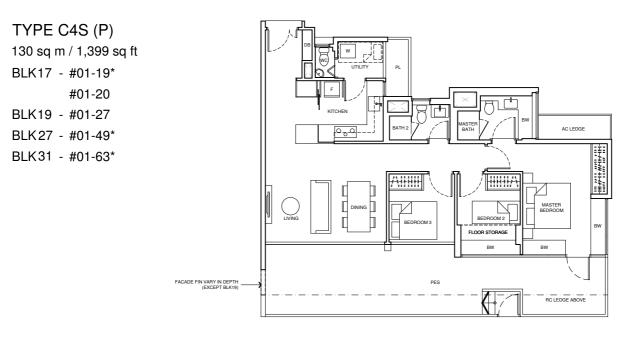


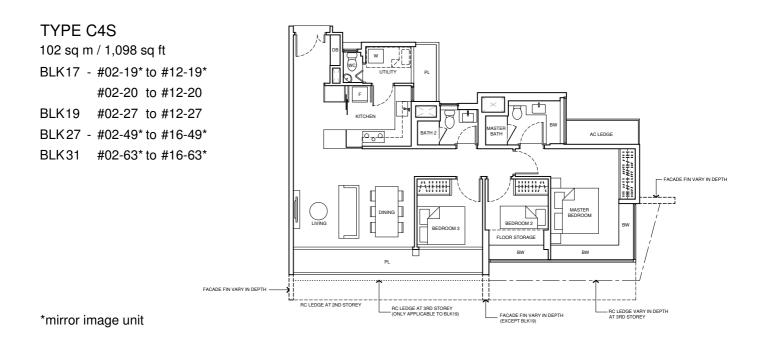
THE CONFIRMATION OF THE NAME OF UNIT TYPE C3 S(P) FOR UNIT #01-62 IS SUBJECTED TO AUTHORITIES' APPROVAL.

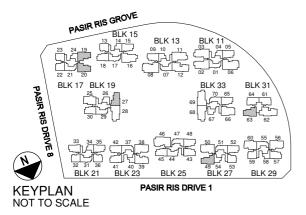
TYPE C4 (P) 113 sq m / 1,216 sq ft BLK19 - #01-30



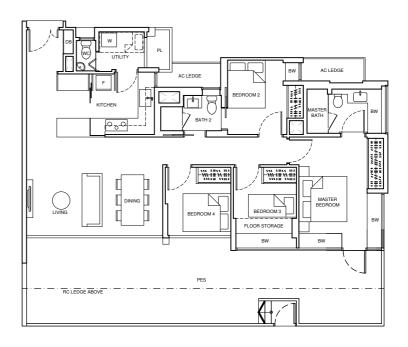






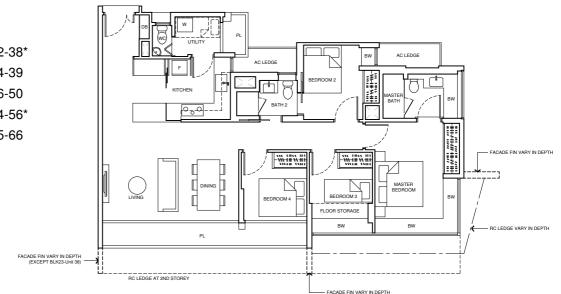


TYPE D1 (P) 155 sq m / 1,668 sq ft BLK23 - #01-38* #01-39 BLK27 - #01-50 BLK29 - #01-56* BLK33 - #01-66

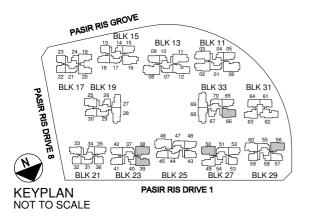


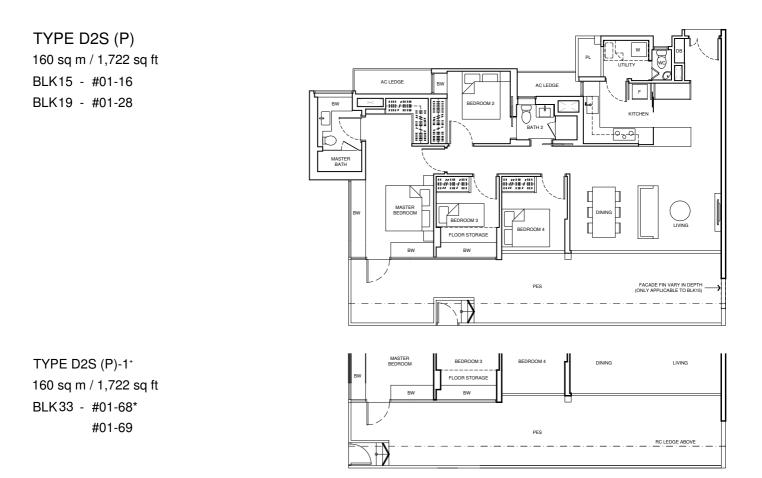
TYPE D1

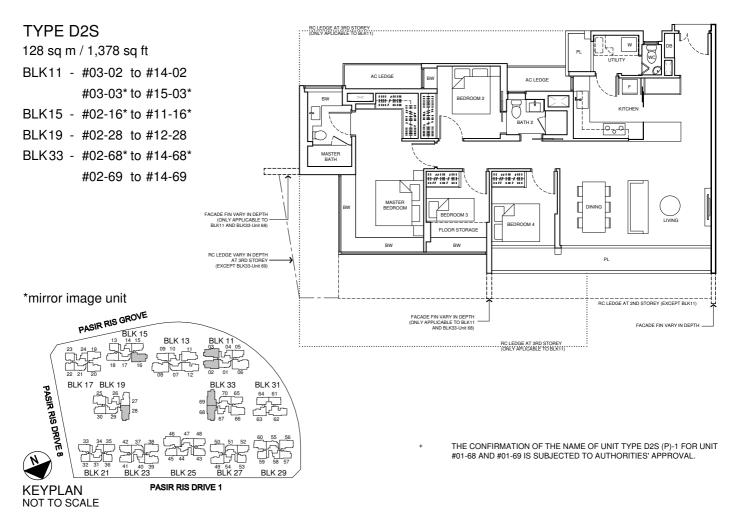
117 sq m / 1,259 sq ft BLK 23 - #02-38* to #12-38* #02-39 to #14-39 BLK 27 #02-50 to #16-50 BLK 29 - #02-56* to #14-56* BLK 33 #02-66 to #15-66



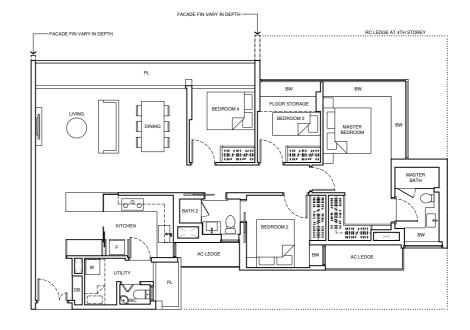
*mirror image unit

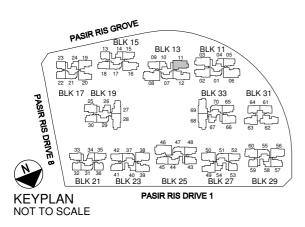




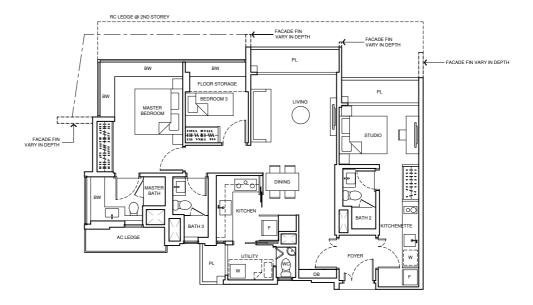


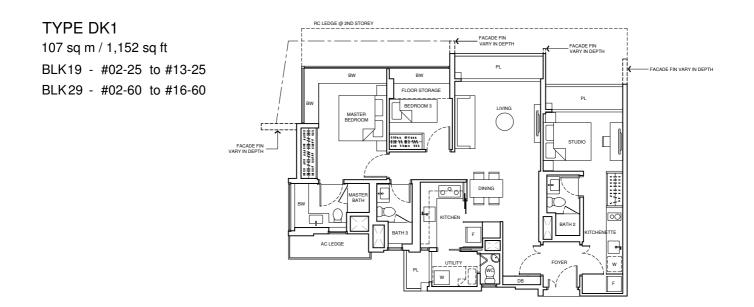
TYPE D3S 129 sq m / 1,389 sq ft BLK13 - #04-11 to #14-11

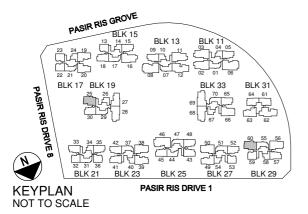




TYPE DK1 (P) 145 sq m / 1,561 sq ft BLK 29 - #01-60

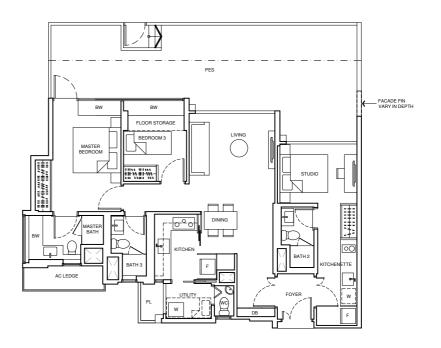


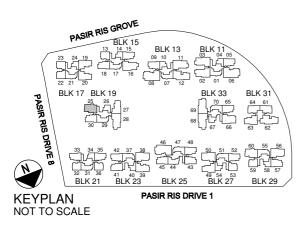


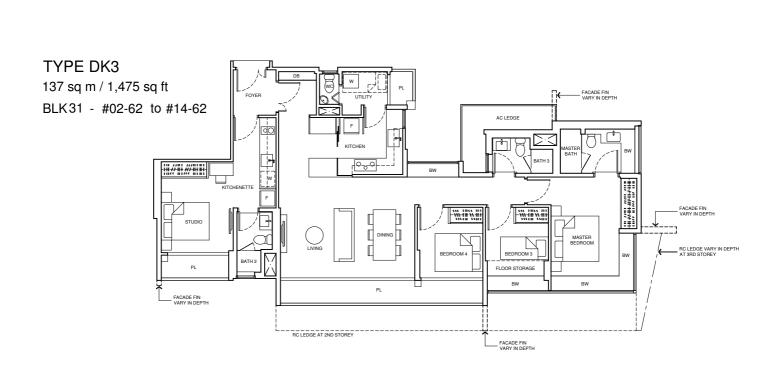


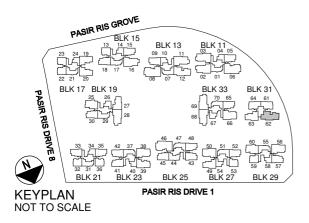
NOTE: - DEPTH OF PLANTER AND FLOOR STORAGE IS APPROX. 350mm FOR TYPE DK1 @ BLK29 - #02-60

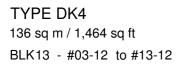


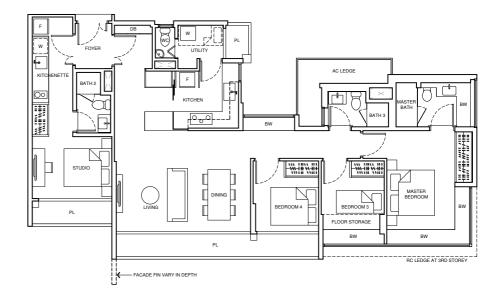


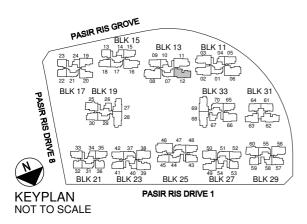




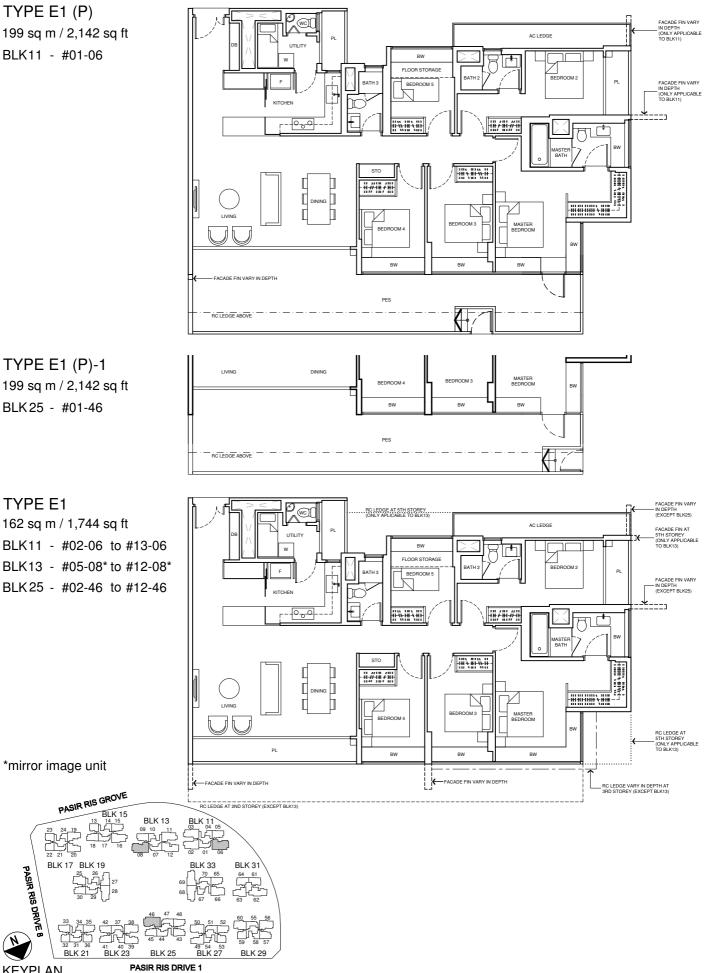








TYPE E1 (P) 199 sq m / 2,142 sq ft BLK11 - #01-06



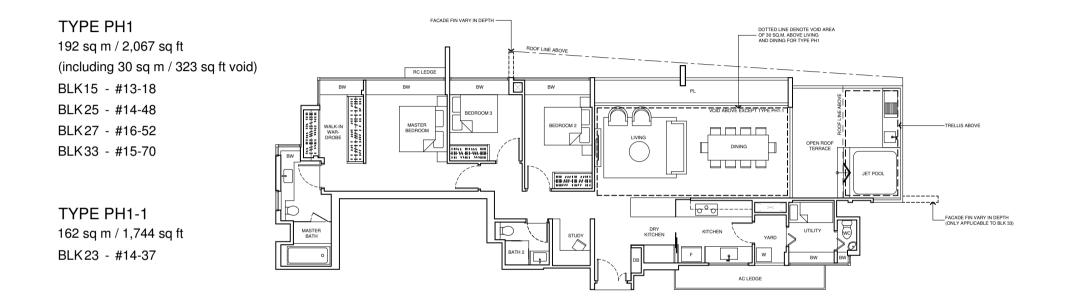
KEYPLAN NOT TO SCALE

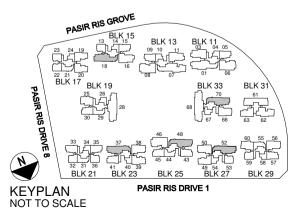
PASIR RIS DRIVE

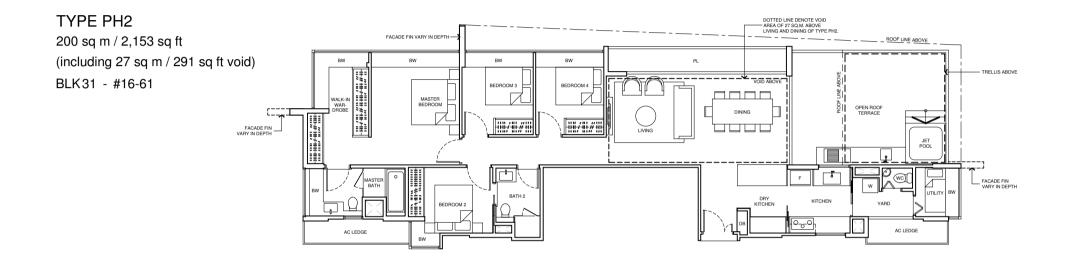
N

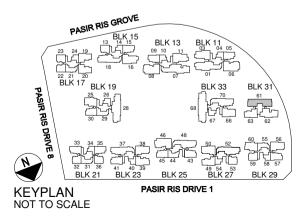
BLK 17

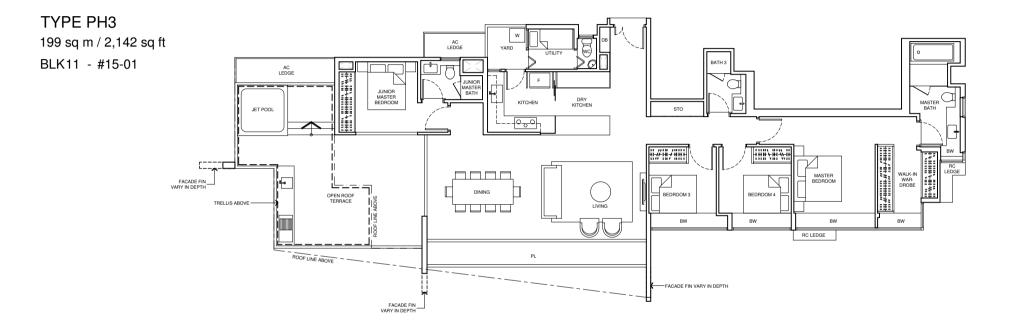
TYPE E1

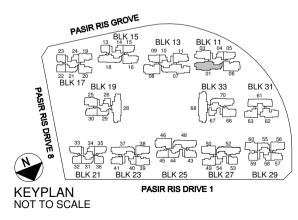


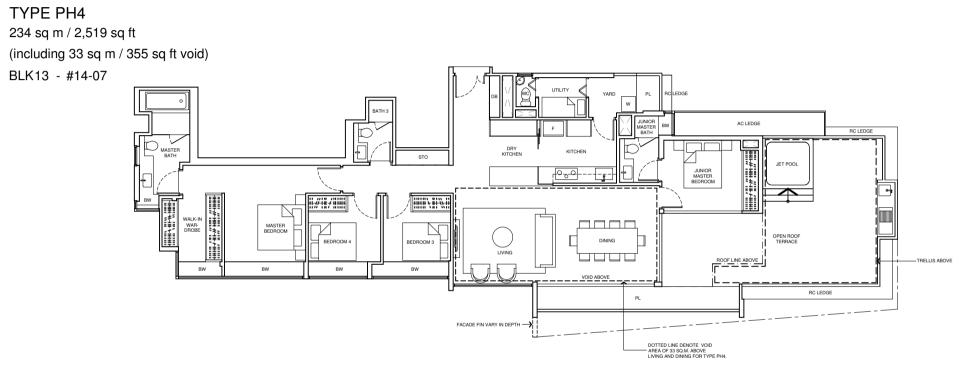


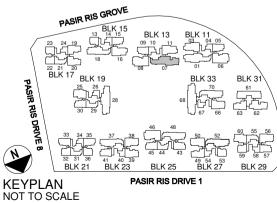




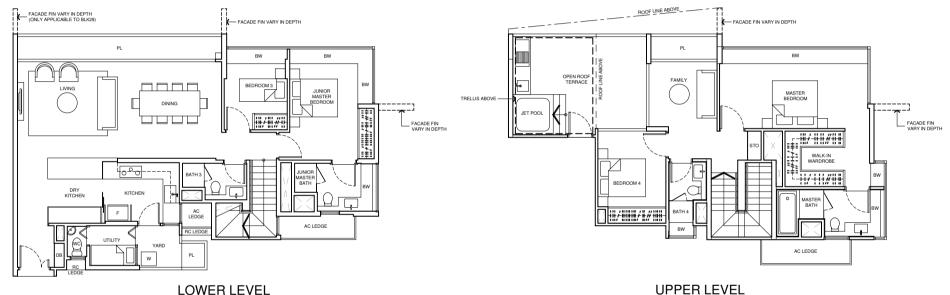




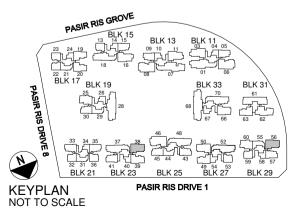




TYPE PH5 216 sq m / 2,325 sq ft (including 6 sq m / 65 sq ft void above staircase) BLK23 - #13-38 BLK 29 - #15-56



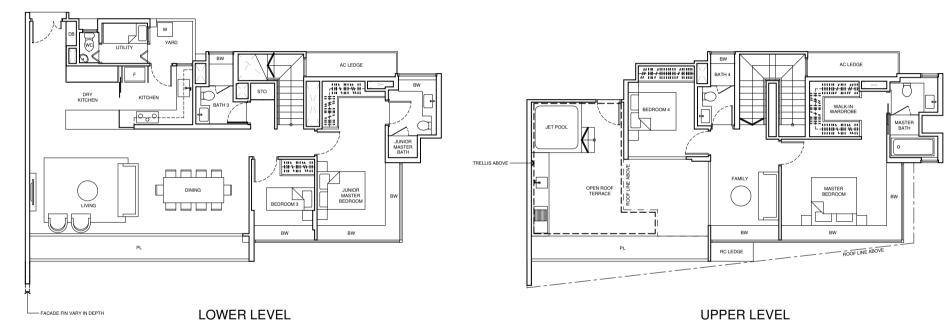
LOWER LEVEL

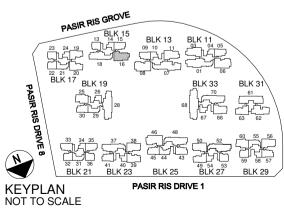


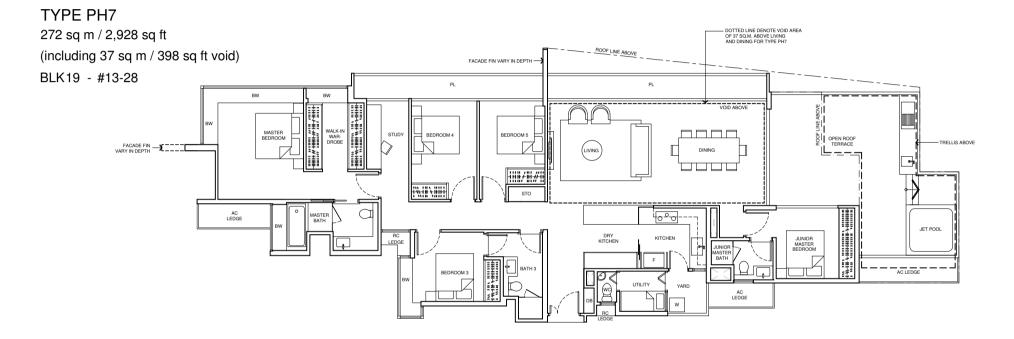
TYPE PH6

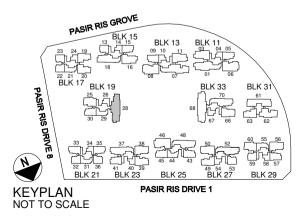
237 sq m / 2,551 sq ft (including 6 sq m / 65 sq ft void above staircase)

BLK15 - #12-16







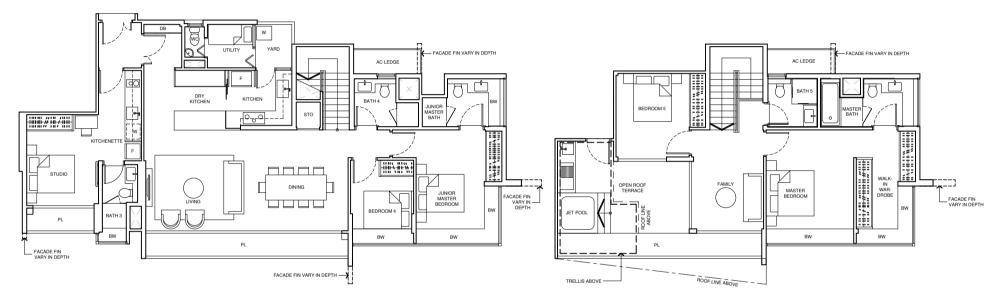


TYPE PH8

245 sq m / 2,637 sq ft

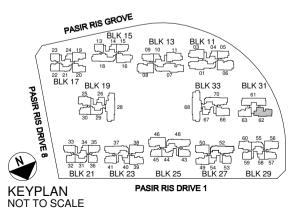
(including 5 sq m / 54 sq ft void above staircase)

BLK31 - #15-62





UPPER LEVEL



TYPE PH9

288 sq m / 3,100 sq ft

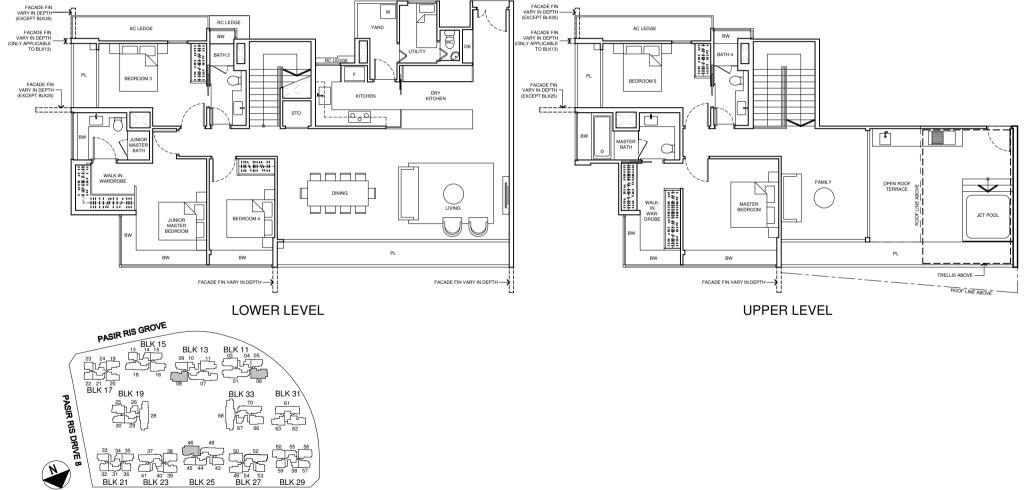
(including 7 sq m / 75 sq ft void above staircase)

BLK11 - #14-06*

BLK13 - #13-08

BLK 25 - #13-46*

*mirror image unit



KEYPLAN PASIR RIS DRIVE 1 NOT TO SCALE

TYPE PH10 289 sq m / 3,111 sq ft (including 37 sq m / 398 sq ft void) BLK33 - #15-68

